

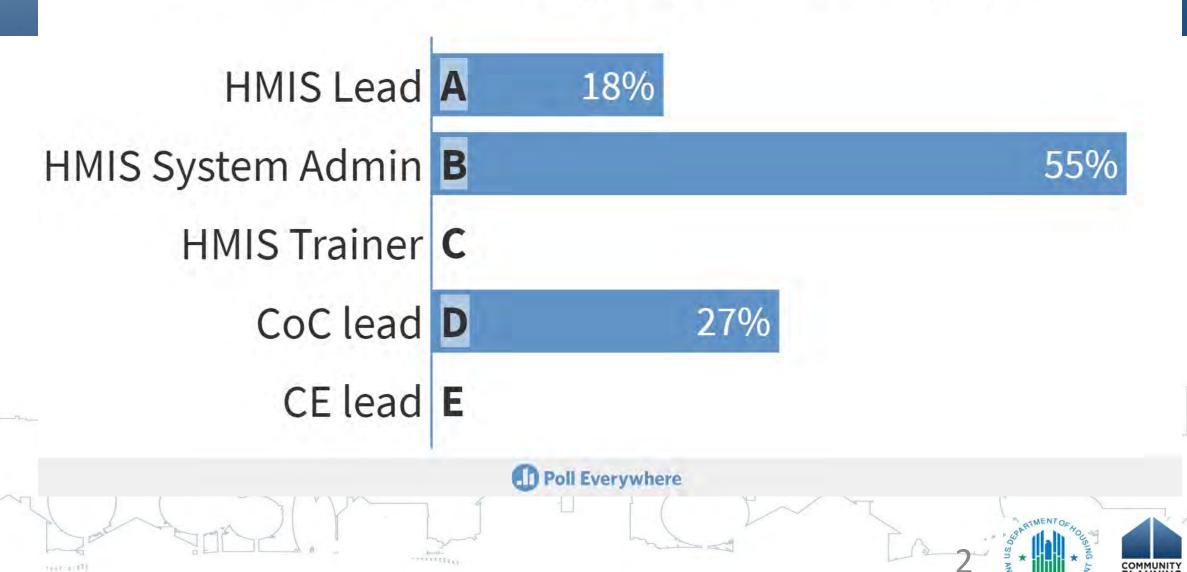


HMIS Project Set-Up 101

Presenters Joan Domenech, Corporation for Supportive Housing (CSH) Brian Roccapriore, The Cloudburst Group



Which of the following roles represent you?




早

How long have you been in that role?



Meet the presenters: Joan Domenech



- Program Manager, Corporation for Supportive Housing (CSH)
- Current areas of work: Unsheltered Homelessness TA, COP Data Quality, HMIS NOFA TA, Performance Management.
 - Previous areas of work: Justice System, Coordinated Entry, HMIS, Data.







Meet the presenters: Brian Roccapriore



- Senior Analyst, The Cloudburst Group
- Oversees homeless programs and data analytics work
- Previously: 5+ years as HMIS Lead in the
 State of Connecticut
 - Provided leadership in the design of HMIS, coordinated entry, and cross

system data sharing.





Learning objectives

 Understand the fundamentals of HMIS project set up and the importance of project set up for required reporting

 Understand HUD and Federal Partner project set up and data collection requirements (CoC, ESG, HOPWA, PATH, RHY, VA)

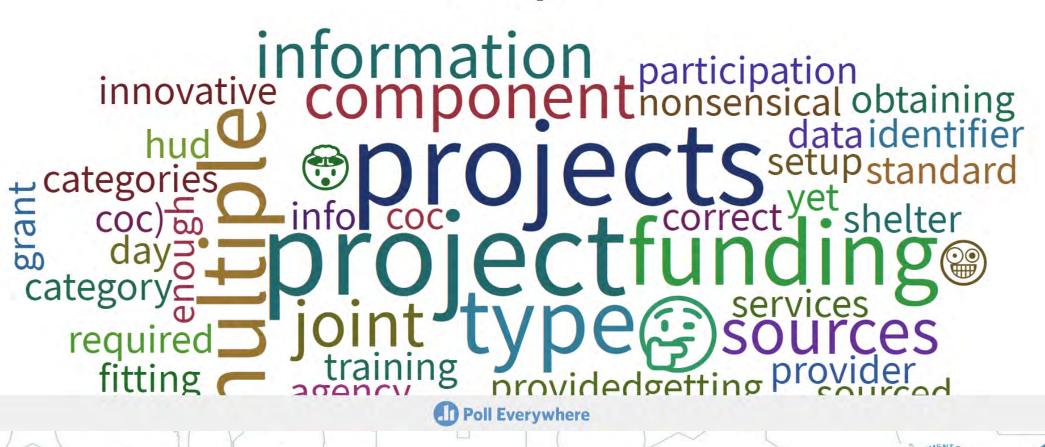
Learn about resources available for project set up (documentation and SMEs)





厚

What do you see as your biggest challenges with project set up?









Services provided

Lodging/non lodging

Project Type



How the services are funded

Programs



What we want to know about participants?

UDE's







Project Set Up Things to Consider

- Consult with the organization administering the project and the CoC Lead Agency
- No single project in an HMIS may have more than one project type!
- Data collected on a client, other than basic client info (e.g. Name, SSN, DOB, etc.) must be attributed to a specific project and a specific collection point (entry, exit, update, annual assessment) for reporting.
- Project reporting requirements
- If you have the ability to "customize" the fields in your HMIS you MUST be sure that all the elements required by a funder are present in that project set-up and that any custom fields are "mapped" if necessary to the appropriate response categories. You must work with your vendor to ensure this is done correctly

PROGRAMS

PROGRAM COMPONENTS

HMIS Project Type

CoC

ESG

HOPWA

PATH

VA

RHY

Safe Haven
Street Outreach
Supportive Services
Short Term Housing (STH)
Permanent Housing (PH)
Hotel/Motel (H/M
Transitional Housing (TH)
Joint TH and PH-RRH
Housing Information (HI)
Homelessness Prevention
Permanent Housing TBRA
Emergency Shelter - Renovations
Permanent Housing Facility-Based
Permanent Housing Placement (PHP)
Emergency Shelter – Shelter Operations
Emergency Shelter – Essential Services
Short Term Rent, Mortgage, Utility Assistance (STRMU)

Safe Haven

Street Outreach

PH - PSH

PH - RRH

Transitional Housing

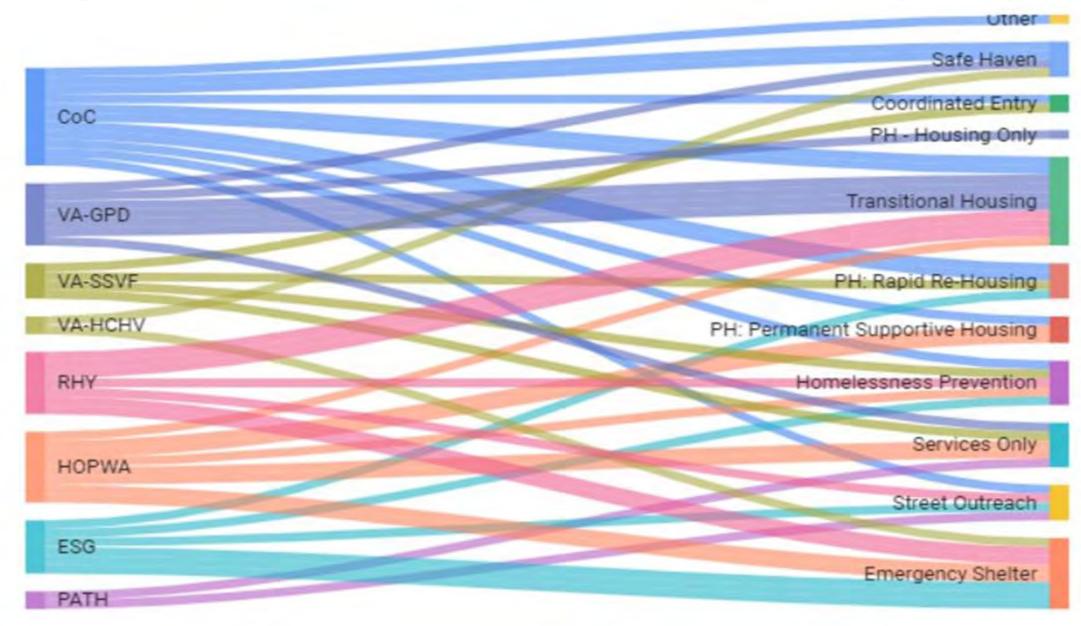
Homelessness Prevention

Emergency Shelter

Services Only


Programs

Project Types






CoC Program Components









Supportive Services Only (SSO)

Homelessness Prevention (HP)

Transitional Housing (TH)

Permanent Housing (PH)

- PSH
- RRH



TH-RRH Joint Component



CoC Program Components

CoC Program Component	HMIS Project Type	
Permanent Housing (PH)	PH: Permanent Supportive Housing	
Permanent Housing (PH)	PH: Rapid Re-Housing	
Supportive Services Only (SSO)	See SSO Chart Below	
Transitional Housing (TH)	Transitional Housing	
Homelessness Prevention (HP)	Homelessness Prevention	
Safe Haven (SH)	Safe Haven	
Joint TH and PH-RRH	Set up as two separate projects in HMIS: • PH: Rapid Re-Housing • Transitional Housing	







HOPWA Program Components

HOPWA Program Component	HMIS Project Type
Permanent Housing TBRA	PH - Permanent Supportive Housing
Permanent Housing Facility-Based	PH – Permanent Supportive Housing
Transitional Housing (TH)	Transitional Housing
Short Term Housing (STH)	Emergency Shelter
Hotel/Motel (H/M)	Emergency Shelter
Supportive Services Only not in conjunction with housing (SSO)	Services Only
Housing Information (HI)	Services Only
Permanent Housing Placement (PHP)	Services Only
Short Term Rent, Mortgage, Utility Assistance (STRMU)	Homelessness Prevention

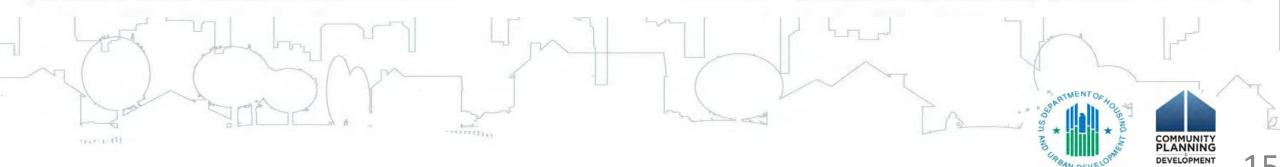






RHY Program Components

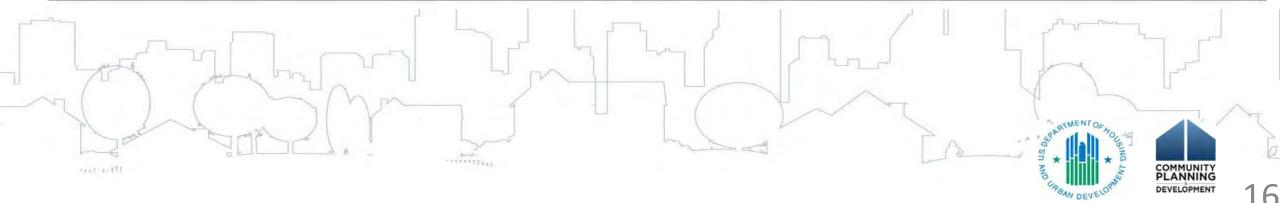
RHY Program Component	HMIS Project Type
Street Outreach Program	Street Outreach
Basic Center Program – Prevention	Homelessness Prevention
Basic Center Program – Emergency Shelter	Emergency Shelter
Basic Center Program – Host Home Shelter	Emergency Shelter
Transitional Living Program	Transitional Housing
Maternity Group Home	Transitional Housing
Demonstration Grant	Transitional Housing ¹





PATH Program Components

PATH Program Component	Population of Focus	HMIS Project Type
Street Outreach	Persons who reside in a place not meant for human habitation (e.g. streets, abandoned buildings, etc.)	Street Outreach
Supportive Services	Persons who reside in a place meant for human habitation, or who are at risk of homelessness	Supportive Services





THE STATE

ESG Program Components

ESG Program Component - Activity	Continuum Project Type	
Street Outreach	Street Outreach	
Emergency Shelter – Shelter Operations	Emergency Shelter Day Shelter* Transitional Housing**	
Emergency Shelter – Essential Services	Emergency Shelter Day Shelter* Transitional Housing**	
Emergency Shelter - Renovations	Emergency Shelter Day Shelter* Transitional Housing**	
Homelessness Prevention	Homelessness Prevention	
Rapid Re-Housing	PH: Rapid Re-Housing	

17



VA Program Components

Funded Component	Project Type #	Project Type Name
SSVF: Rapid Rehousing	13	PH - Rapid Re-Housing
SSVF: Homelessness Prevention	12	Homelessness Prevention
SSVF: Rapid Resolution	14 or 6 (determined locally)	Coordinated Entry or Services Only
HCHV CRS: EH	1	Emergency Shelter
HCHV: Low Demand Safe Haven	8	Safe Haven
GPD: Bridge Housing	2	Transitional Housing
GPD: Low Demand	8	Safe Haven
GPD: Service Intensive Transitional Housing	2	Transitional Housing
GPD: Hospital to Housing	2	Transitional Housing
GPD: Clinical Treatment	2	Transitional Housing
GPD: Transition in Place	9	PH - Housing Only
GPD: Case Management/Housing Retention	6	Services Only







Project Set Up Resources: Federal Partner Program Manuals

HUD HMIS Main page- https://www.hudexchange.info/programs/hmis/

General Information	Manual
Continuum of Care (CoC) Program	CoC Program – HMIS Manual Project Set Up Joint Component
Emergency Solutions Grants Program	ESG Program – HMIS Manual
Housing Opportunities for Persons With AIDS Projects for Assistance in Transition	HOPWA Program – HMIS Manual PATH Program - HMIS Manual
from Homelessness (PATH) Runaway & Homeless Youth VA SSVF	RHY Program – HMIS Manual VA Program – HMIS Manual









What does PDDE stand for?

Top

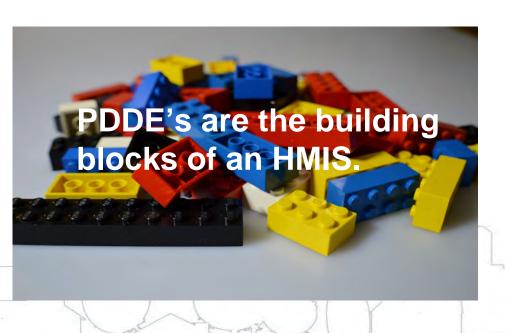






Set Up: Similarities & Differences

PDDE's?



They enable the HMIS to:

- associate client-level records with the various projects that the client will enroll in
- clearly define the type of project the client is associated with the entire time they received housing or services
- identify which federal partner programs are providing funding to the project
- track bed and unit inventory and other information,
 by project

F

Data Collection: Required PDDEs

The following Project Descriptor Data Elements are required for project setup in HMIS:

- 2.01 Organization Information
- 2.02 Project Information
- 2.03 Continuum of Care Information
- 2.06 Funding Sources
- 2.07 Bed and Unit Inventory Information





PDDEs and HMIS Project Set Up

- One of the most critical steps in accurate data collection and reporting is ensuring that a project is set up properly in an HMIS.
- If project setup is done incorrectly, this will jeopardize the ability to produce accurate, reliable reports.
- Project set up for any project that receives funding from any of the HMIS federal partners must be consistent with the
 - a) HMIS Data Standards Manual and
 - b) the applicable HMIS Program Manual for the funding source.







Data Collection: Universal Data Elements

<u>UDE's</u>

The basis for producing unduplicated estimates of the number of people experiencing homelessness, accessing services from homeless assistance projects, basic demographic characteristics of people experiencing homeless, and patterns of service use, including information on shelter stays and homelessness over time.

Data elements which all HMIS participating continuum projects are required to complete.

Universal Identifier Elements

Name • Social Security Number • Date
 of Birth • Race • Ethnicity • Gender •
 Veteran Status

Universal Project Stay Elements

- Disabling Condition
 Project Start
 Date
 Project Exit Date
 Destination
 Relationship to Head of Household
- Client Location
 Housing Move-in Date
- Prior Living Situation







Program Specific Data Elements (PSDE)

- Program-Specific Data elements provide information about the characteristics of clients, the services that are provided, and client outcomes.
- Some of the program specific data elements are collected across all federal partner programs. Others are limited to a single federal partner program or even further to a single component of one of the federal partner programs.
- Now includes the new Coordinated Entry data elements!







Data Collection: Some Similarities and Differences by Program Component

Common across Federal partners

- 4.02 Income and Sources
- 4.03 Non-Cash Benefits
- 4.04 Health Insurance
- 4.05 Physical Disability
- 4.06 Developmental Disability
- 4.07 Chronic Health Condition
- 4.08 HIV/AIDS
- 4.09 Mental Health Problem
- 4.10 Substance Abuse
- 4.11 Domestic Violence
- 4.12 Current Living Situation
- 4.13 Date of Engagement
- 4.14 Bed-Night Date
- 4.19 Coordinated Entry Assessment
- 4.20 Coordinated Entry Event

Differences

- Date of Engagement
- ----Street Outreach, ES night by night, and Service Only projects
- Coordinated Entry Event
- ----All HMIS Project Types depending on design of Coordinated Entry System.







Project Set Up Resources

HMIS Data Standards Dictionary

 Detailed information required for system programming of each HMIS element and the responses required for an HMIS software

HMIS Data Standards Manual

Data collection instructions for the Project Descriptor Data Elements,
 Universal Data Elements, and the common Program Specific Data Elements

HMIS Federal Partner Program Manuals

 Contain specific and detailed information on project setup for each of the federal partners participating in HMIS







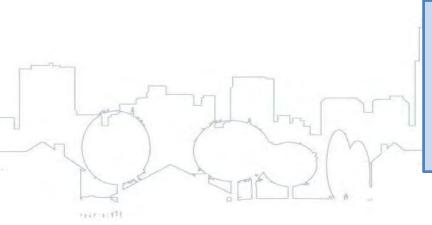
Fundamentals of Project Set Up

• HMIS System Administration Training: HUD Programs Set-up

Participants will learn:

About the technical guidance needed by HMIS Lead agencies and HMIS System Administrators to set up HUD funded projects correctly in their HMIS.

Project set up video with a focus on Bed and Unit Inventory Information



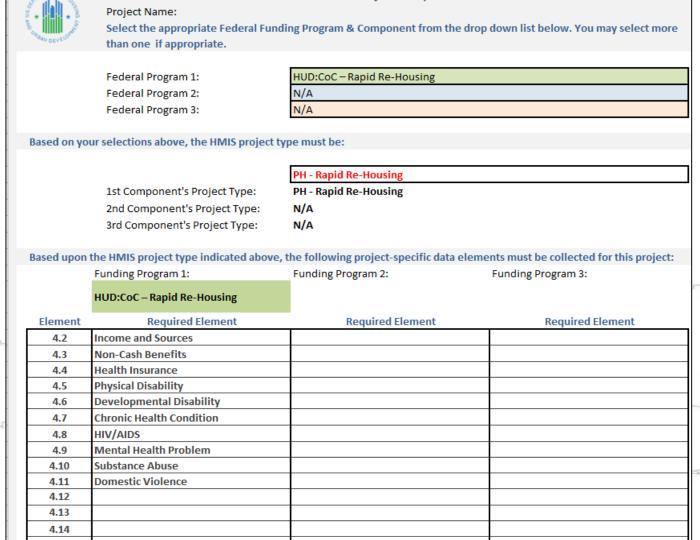
Project Set Up 201 session will cover Examples for project setting up a project:

- that is a SSO
- with affiliated housing
- with multiple funding sources





How can I be sure my projects are set up correctly in HMIS for each funder and reporting requirement?



HMIS Project Setup Tool

Project Set Up 201 session will cover more in depth example on how to use the project set up tool





Project Set Up Tool Scenario

Project 1 – CoC Rapid **Re-Housing**

Project 2 – ESG Rapid **Re-Housing**



HMIS Project Setup Tool

Select the appropriate Federal Funding Program & Component from the drop down list below. You may select more than one if appropriate.

Federal Program 1:

HUD:CoC - Rapid Re-Housing

Federal Program 2:

HUD:ESG - Rapid Rehousing

Federal Program 3:

Based on your selections above, the HMIS project type must be:

PH - Rapid Re-Housing

1st Component's Project Type:

PH - Rapid Re-Housing

2nd Component's Project Type:

PH - Rapid Re-Housing

3rd Component's Project Type:

Based upon the HMIS project type indicated above, the following project-specific data elements must be collected for this project:

Funding Program 1:

Funding Program 2:

Funding Program 3:

HUD:CoC - Rapid Re-Housing

HUD:ESG - Rapid Rehousing

Homelessness Prevention OR Rapid Re-housing projects that receive ESG funding from multiple jurisdictions must create separate projects within an HMIS for each jurisdiction (e.g., City-funded RRH and State-funded RRH) in order to distinguish program participants for reporting purposes.

HUD recommends that recipients and subrecipients work together to design projects that use funds from one ESG recipient to support 100% of the ESG costs for each household. Furthermore, HUD recommends against providing ESG assistance to the same household with two sequential funding sources, if it can be avoided. Instead, HUD recommends fully funding assistance for fewer program participants under the first subrecipient's project, and having subsequent program participants assisted by a second subrecipient's project.

Project Set Up 201 session will cover more in depth scenarios for using the project set up tool

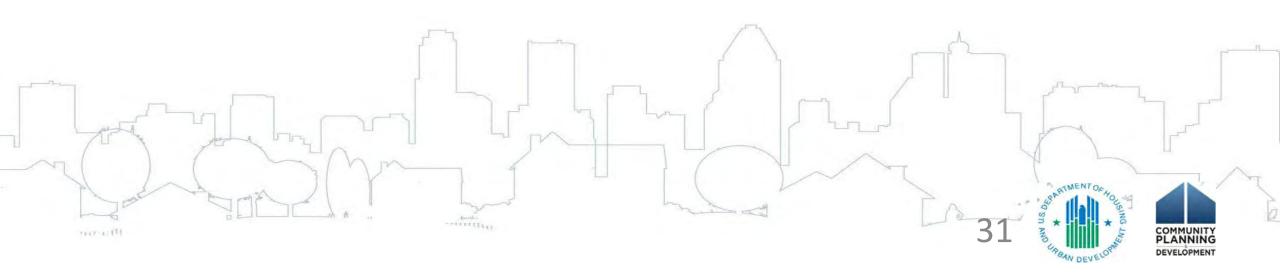






Project Set Up Relationship to Reporting Group Discussion

What is your experience with project set up and reporting? Any lessons learned you can share with the group?





Resources

SNAPS Data Strategy:

https://files.hudexchange.info/resources/documents/SNAPS-Data-TA-Strategy-to-Improve-Data-and-Performance-Overview.pdf

HMIS Lead Series Products:

https://www.hudexchange.info/programs/hmis/hmis-guides/#hmis-leads-and-

governance

• HMIS Leads & Administrators Hub - email hmis@cloudburstgroup.com to sign

up

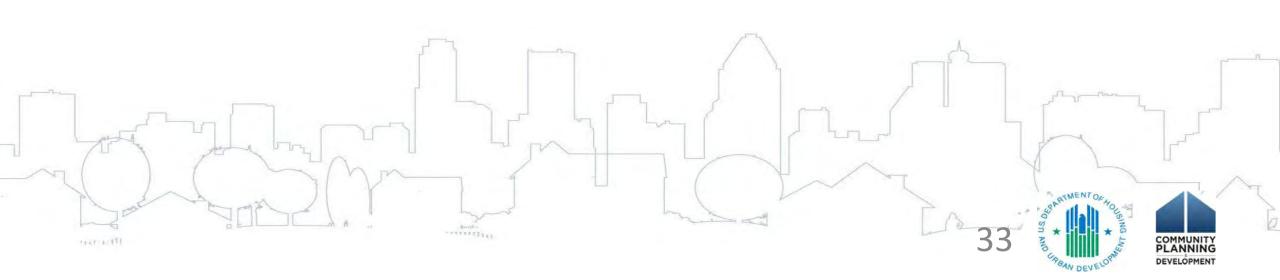






Resources

Are they any other resources that you have found helpful that you can share with the group?





Resources



When in doubt, STOP and Ask A Question:



To submit a question to the HMIS AAQ portal:


Select "HMIS: Homeless Management Information Systems" in the "My question is related to" drop down list on Step 2 of the question submission process.







Questions?





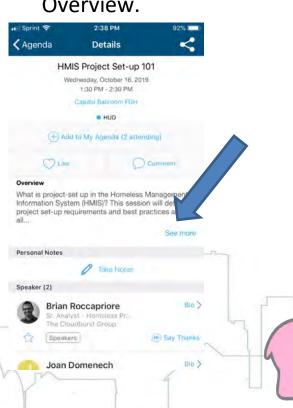
Evaluate This Session on Your Conference App! (It takes 5 minutes to complete)

1) Select the name of the session from the agenda tab.

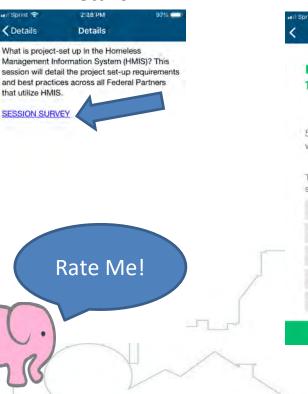


1147 1211

2) Select "See More" under the Overview.



3) Select "SESSION SURVEY" under Details.



4) Complete the Evaluation and Select "Done".



孠

HUD Certificate-of-Completion

Reminder: HUD is offering a Certificate-of-Completion for completing all 4 sessions within the HMIS Foundations track.





Thank You!

Joan Domenech
Program Manager
CSH
Joan.Domenech@csh.org

Brian Roccapriore
Senior Technical Assistance Provider
The Cloudburst Group

Brian.Roccapriore@cloudburstgroup.com

